

Key Components in Effective Emergency Shelters that End Homelessness

Kay Moshier McDivitt Anna Blasco





The National Alliance to End Homelessness is the leading national voice on the issue of homelessness. The Alliance analyzes policy and develops pragmatic, effective policy solutions. The Alliance works collaboratively with the public, private, and nonprofit sectors to build state and local capacity, leading to stronger programs and policies that help communities achieve their goal of ending homelessness. The Alliance provides data and research to policymakers and elected officials in order to inform policy debates and educate the public and opinion leaders nationwide.

Working with a strong network of innovators, the National Alliance to End Homelessness identifies and evaluates hundreds of policy and program strategies and their impact on homelessness. The Alliance's Center for Capacity Building helps communities replicate and customize the best of those strategies. The Center focuses on strategies that are cost effective, data driven, and can be implemented at a scale that can significantly reduce homelessness.

Today's Training

- Provide a basic framework for the immediate response to a community's homelessness crisis
 - Understand how the system components fit together and interact:
 - Entry to the homelessness system
 - Coordinated entry
 - Diversion
 - Prioritization
 - Emergency Shelter/Crisis Beds
 - Housing Interventions
- The key components of an effective emergency shelter within this crisis response framework



Key Questions

- How should you design your system's immediate response to a housing crisis?
- What is the role of shelter and how do we connect shelters to the system in a meaningful way?
- What are the key components of an effective shelter in this system?



Philosophical Shift

Practice Shift

Operations Shift



Key Components of Emergency Shelters in an Effective Crisis Response System

- √ Housing First approach
- ✓ Immediate and easy access
- ✓ Housing-focused services
- ✓ Rapid exits to permanent housing
- ✓ Measure outcomes to improve performance





Role of Emergency Shelter in Crisis Response System



Why is this useful?

- Shelter plays an important role in your system's response to homelessness
- The effectiveness of emergency shelter greatly impacts your system's performance
 - Average length of homelessness
 - Exits to permanent housing
 - Returns to homelessness



What Do We Know About Shelter Stays?

- The majority of people who become homeless have relatively short stays in the homeless system and rarely come back to it. ("transitionally homeless")
- Families with long stays are no more likely than families with short stays to have intensive behavioral health treatment histories, to be disabled, or to be unemployed.

Dennis Culhane, Testing a Typology of Family Homelessness Based on Patterns of Public Shelter Utilization in Four U.S. Jurisdictions: Implications for Policy and Program Planning, 2007



What Do We Know About Shelter Stays?

The results suggest that policy and program factors, rather than family characteristics, are responsible for long shelter stays

Dennis Culhane, Testing a Typology of Family Homelessness Based on Patterns of Public Shelter Utilization in Four U.S. Jurisdictions: Implications for Policy and Program Planning, 2007



What Do We Know About Shelter Stays?

- Significant portion of people self-resolve or seek help from another system
- Most people can exit homelessness with a light touch of services and assistance to exit homelessness for good (RRH)
- Minority of people need more intensive services and long-term housing supports (PSH)







Activity

Complete the following sentences:

 I believe that the role of emergency shelter in a crisis response system is to...

 When someone enters shelter, the goal is to assist them to...

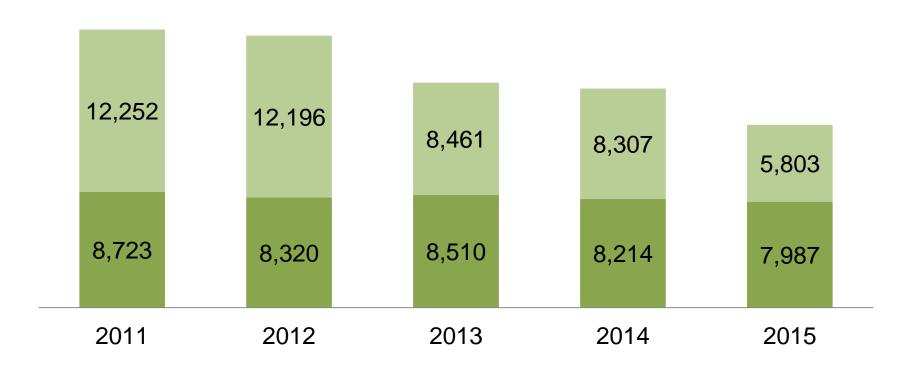


Homelessness in Georgia



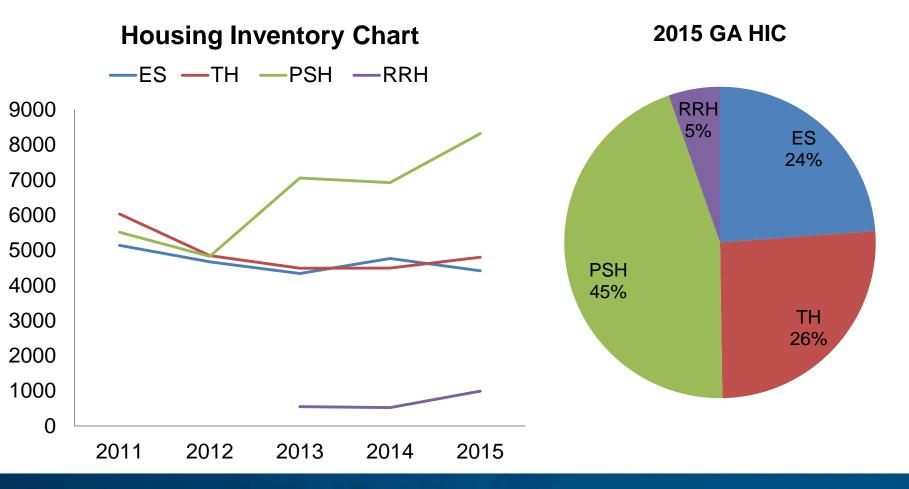
Georgia State PIT Count

■ Sheltered ■ Unsheltered



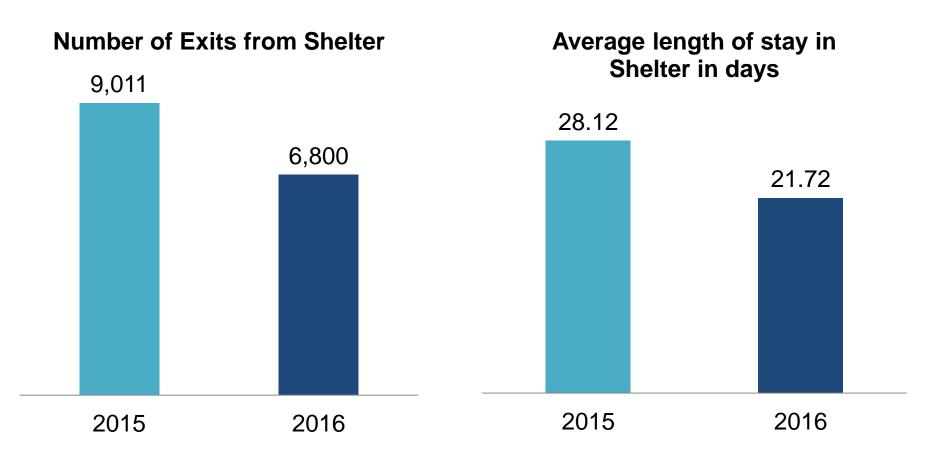


Georgia State-Wide HIC





Homelessness in Georgia

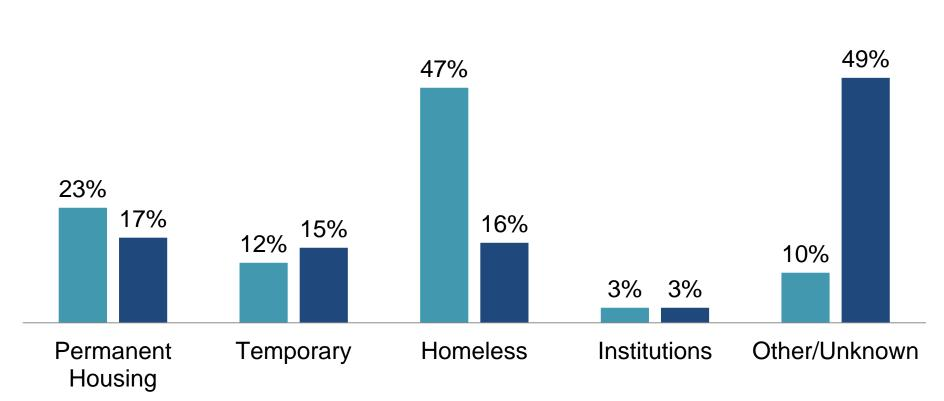




Homelessness in Georgia

Exit Destinations from Shelter

■ 2015 **■** 2016



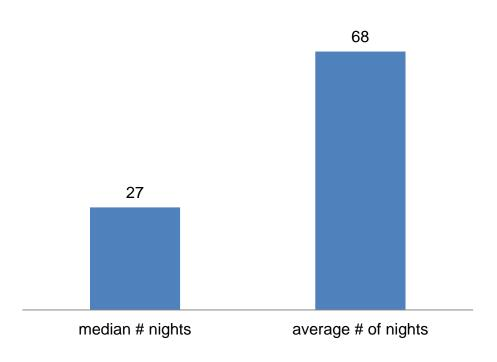


National Data

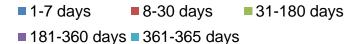


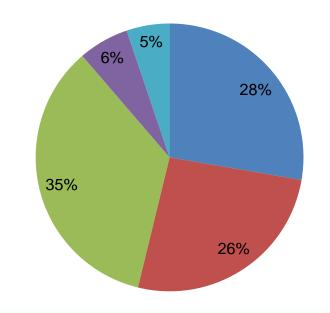
Length of Stay in Emergency Shelter

National Length of Stay in Emergency Shelter 2015 AHAR



National Length of Stay in Emergency Shelter 2015 AHAR



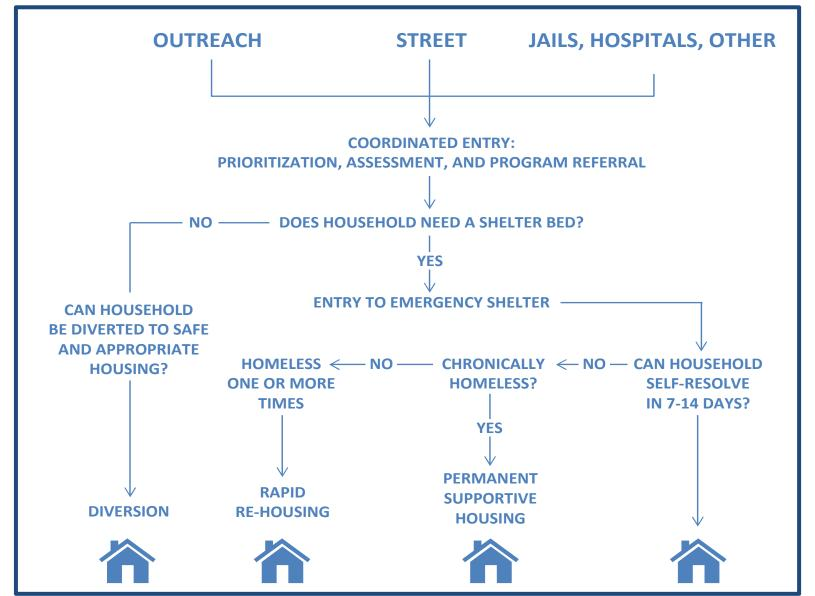




Crisis Response System



Crisis Response System



Key Elements of an Effective Crisis Response System that *Ends Homelessness*

An effective Crisis Response System provides immediate and easy access to safe and decent shelter to anyone that needs it and aims to re-house people as quickly as possible.



Low-barrier shelter is a cornerstone of a functional crisis response system.



Key Elements of an Effective Crisis Response System that Ends Homelessness

- 1. Access and Prioritization
- 2. Crisis and Interim Housing
- 3. Assistance to Return to Housing



Key Elements of an Effective Crisis Response System that *Ends Homelessness*

Access and Prioritization

- Outreach
- Coordinated Entry
- Diversion

Crisis and Interim Housing

 Immediate and easily accessible and available for anyone

Assistance to Return to Housing

- RRH
- PSH
- Mainstream public housing

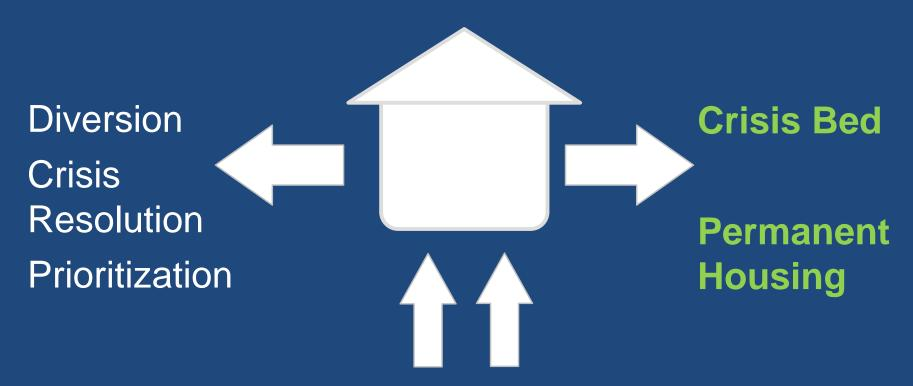


Key Elements of an Effective Crisis Response System that Ends Homelessness

- The community provides low-barrier shelter immediately to any person experiencing unsheltered homelessness who wants it
- Some form of shelter (ES, TH, other temporary setting) is offered immediately (i.e., same day)
- The community ensures shelter is not contingent on sobriety, minimum income requirements, criminal records, or other unnecessary conditions



Coordinated Entry



People With Housing Crisis
Seeking Shelter



Activity

Table Discussion 5 minutes each questions

How do people access shelter?
What is used to determine who will enter shelter?
What do you do when shelter is full?



Crisis Response System The Role of Homelessness Diversion





Homelessness Diversion

- Diversion prevents homelessness for people seeking shelter by helping them identify immediate alternate housing arrangements and, if necessary, connecting them with services and financial assistance to help them retain or return to housing.
- Diversion is NOT a separate "program" but rather part of the entire system – problem solving and solution focused
- Diversion should always be safe and appropriate for the client.



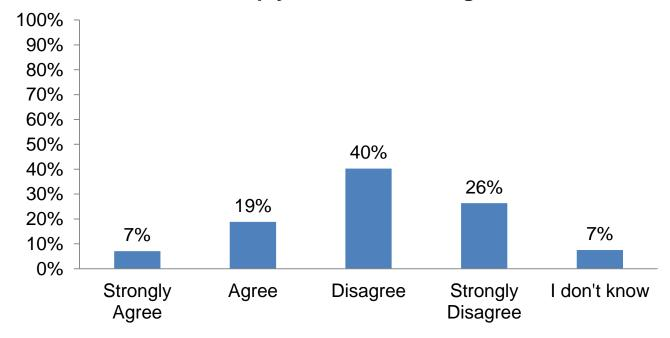
Diversion and Prevention

Housing Situation	Intervention	Services Provided
At imminent risk of losing housing	Prevention	 Housing search Rental Subsidy Financial assistance Case management Mediation Connection to mainstream Resources
Requesting shelter	Diversion	
In shelter	Rapid Re-Housing	



Community Consumer Survey

When you first became homeless, were you offered assistance to help you stay in your previous housing situation, or with family or friends, to help you avoid entering shelter?





Keys to Successful Diversion

- ✓ Coordinated entry process and shelter front door
- ✓ Resourceful staff trained in mediation
- ✓ Strength based and problem solving
- ✓ Recognizes client choice and safety
- ✓ Linkages to mainstream services and natural supports
- √ Flexible dollars



The Four C's of Diversion

1. Commitment

 Mainstream and homeless service providers must believe households are better served outside of homelessness system

2. Conversation

 Diversion works best as a conversation, rather than checking off a list of questions

3. Creativity

Help clients think of creative solutions and explore every option

4. Continuous

 Diversion conversation may happen multiple times, not a one time service



Community Examples

Southeastern Connecticut

- Reduced shelter beds from 83 to 53
- In 2015 diverted 79% of families
- Average cost is \$1,649

Montgomery County, PA

- 85% of cases handed in under an hour
- In 2015 diverted 64% of clients
- Average cost is \$1,325
- Where did they go?
 - 35% stayed doubled up
 - 15% stayed in their housing
 - 12% moved to their own housing



Assessment and Prioritization



Assessment and Prioritization

- Phase the assessment process
 - Prevention and diversion (20-30%+)
 - Chronic homeless eligibility
 - Housing barriers
 - Vulnerability
 - VI-SPDAT score
- Prioritize people who are most vulnerable or have the most severe service needs
- Do not serve people on a first-come basis



Housing crisis resolution
Rapid re-housing
Permanent Supportive
housing
Market rate housing
Voucher



CRISIS RESPONSE SYSTEM



Key Component

Housing First Approach: A Philosophical Shift

Activity

Are We a Housing First Community?

- 1. Complete the survey (adapted from USICH tool)
- 2. Find others from your community. Take 5 minutes to talk about your similarities/differences.
- 3. Next, identify two things that are a challenge to becoming a "housing first" community.



Philosophy Shift Housing First Principles

- Homelessness is foremost a housing problem
- Everyone is ready for housing now if they choose
- Permanent housing is a right to which all are entitled
- People should be returned to or stabilized in permanent housing as quickly as possible and connected to resources necessary to sustain that housing



Philosophy Shift Housing First Principles

Issues that may have contributed to a household's homelessness can best be addressed once they are permanently housed



Philosophy Shift Housing First Principles

- For most people experiencing homelessness, intensive services are not necessary.
- Vast majority of homeless individuals and families fall into homelessness one time after a housing or other crisis.

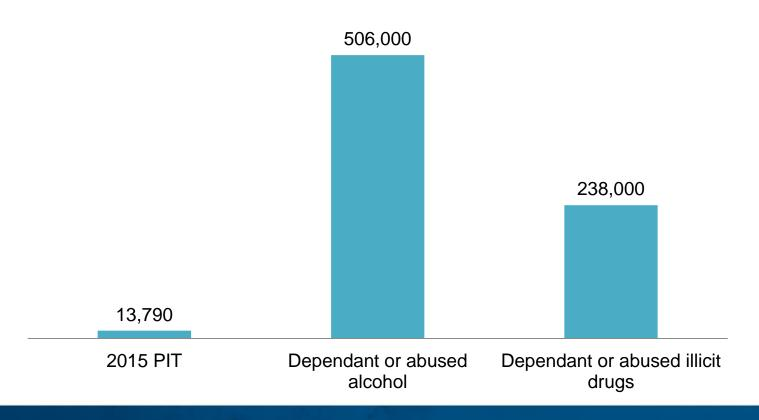
Housing First Components of Shelters

- Few to no programmatic prerequisites to permanent housing entry
- Low-barrier admission policies
- Rapid and streamlined entry into permanent housing
- Supportive services are voluntary



Homelessness and Substance Abuse in Georgia

Homelessness and Substance Abuse in Georgia





Changing/Controlling Behavior? Or Promoting Safety?

Sobriety

- People that drink or use other substances are not a safety issue
- Unruly inebriation is a safety issue
- Shelters are not (usually) designed to be drug and alcohol treatment centers



Changing/Controlling Behavior? Or Promoting Safety?

No weapons

Weapons are a safety issue



Changing/Controlling behavior? Or Promoting Safety?

Belongings must be searched before entry

- Items such as weapons should be banned for safety reasons
- Let people check in belongings into plastic totes without search instead of barring people for having certain things



Changing/Controlling behavior? Or Promoting Safety?

No entry with criminal history

- Having a criminal history does not mean the person is a danger to others
- Leaves people with high barriers with nowhere to go



Changing/Controlling behavior? Or Promoting Safety?

Must participate in life skills classes

- Not necessary to find housing
- Slows down the housing search process



Housing First Components of Shelters

- Few to no programmatic prerequisites to permanent housing entry
- Low-barrier admission policies
- Rapid and streamlined entry into permanent housing
- Supportive services are voluntary



Activity: Create a Timeline to Housing

- 1. Read your household scenario
- Show the path of this household from being identified as homeless today until they exit to permanent housing (outreach, assessment, documentation, participation requirements/classes, program referrals, case management)
- 2. Show amounts of time it takes to make it to each next step



Key Component

Immediate and Easy Access


Immediate and Easy Access: Getting Into Shelter

- Getting Into Shelter
- Shift in Practice
- Shift in Operations
- Examples





Coordinated Entry



People With Housing Crisis
Seeking Shelter



Prioritize, Prioritize

"The classic sense of a 'deserving' and 'undeserving' poor gets flipped on its head"

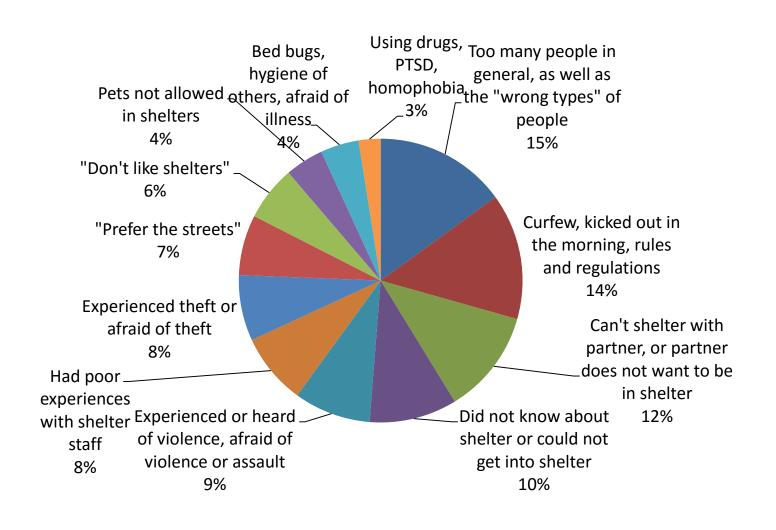
- The MOST acute, highest needs people are your priority; NOT the most compliant, motivated, and "housing ready" people.
- Fill your shelter with those that need it the most, not those that got their first.



Why do you think some people experiencing homelessness avoid shelter?



Why People Avoid Shelters



Low-barrier shelter is a cornerstone of a

functional crisis response system that prevents and ends homelessness.

USICH Federal Benchmarks and Criteria



Key Elements of an Effective Crisis Response System that Ends Homelessness

- The community provides some form of low-barrier shelter immediately to any person experiencing unsheltered homelessness who wants it
- Some form of shelter is offered immediately (i.e., same day, available 24/7)
- Shelter is not contingent on sobriety, minimum income requirements, criminal records, or other unnecessary conditions

-USICH Federal Benchmarks and Criteria



Immediate and Easy Access Does NOT Mean:

- First come, first serve
- Everyone calling needs a shelter bed
- Waiting in line to get the next bed
- Building more shelter beds





Are You Screening People In Or Screening People Out?

Low Barrier Means:

- Prioritizing those with the MOST need and HIGHEST barriers
- 2. Serving households of any configuration including couples without children, persons identifying as LGBTQ, two parent households, families with teen boys
- 3. Serving people using substances and or with mental health challenges, regardless of treatment compliance
- 4. Serving people with criminal history





Are You Screening People In Or Screening People Out?

Low Barrier Does NOT Mean Requiring:

- Income at entry
- "Employability"
- Exhibiting a "desire" to change
- Having a "good" attitude
- Being cooperative
- Seeming "motivated"





Immediate and Easy Access Operational Shift

Emergency Shelter = Immediate response to a housing emergency

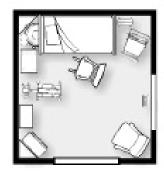
- Shelter is available 24 hours/day, 7 days/week, 365 days per year
- Staff available to allow entry as needed
- Connects directly to street outreach





Immediate and Easy Access Operational Shift

- What does our space look like?
 - Configure it to serve more populations
 - Flexible spaces to accommodate special household needs
 - Private and confidential space for meetings
 - Space to store belongings
 - Accommodate pets if possible



Answers these questions:

- What criteria can I use to determine who is eligible for shelter or housing programs?
- What are the requirements around same sex couples, unmarried couples, families with teenage boys, or transgender clients?
- Can I ask people for an ID to verify their gender?
- How do I handle complaints or discriminatory comments from shelter residents?





What it requires:

- ✓ Determine eligibility regardless of sexual orientation, gender identity, or marital status
- Must not discriminate against anyone because they do not conform to gender or sex stereotypes
- ✓ Grant equal access consistent with a person's gender identity





What it requires:

- ✓ Cannot discriminate against a group of people presenting as a family based on the composition, the age of members, disability, marital status, actual or perceived sexual orientation, or gender identity.
- ✓ Must not ask anyone to provide anatomical information or documentation (like an ID), physical, or medical evidence of gender identity
- ✓ Take non-discriminatory steps when necessary and appropriate to address privacy concerns raised by any residents or occupants



One quick example:

- An emergency shelter that serves households with children
 - Can limit assistance to households with children
 - Cannot limit it only to women with children
 - Must serve single male head of household with minor children
 - Must serve any household made up of two or more adults, regardless of sexual orientation, marital status, or gender identity, presenting with minor child(ren).



Immediate and Easy Access Operational Shift

Staff are:

- Trained in conflict resolution
- Using motivational interviewing and strength based approaches
- Not "program monitors" or "house parents"
- Not using statements like, "they are not working the program" to exit people







Key Component

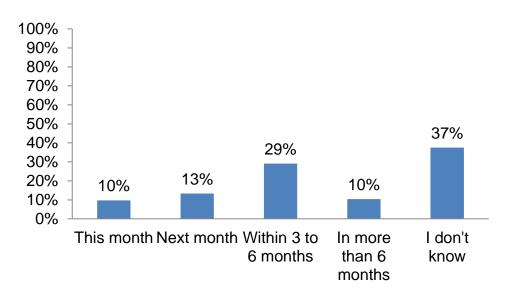
Housing-focused Services



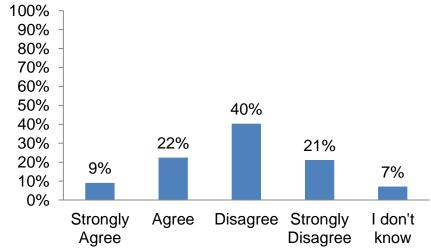
Le I tell my staff, 'if you're not talking about housing, you're having the wrong conversation.'

Community Consumer Surveys

If you are NOT currently in permanent housing, when do you expect to be?



Within one week of becoming homeless, I was assisted in developing a plan for returning to permanent housing within 30 days.






Housing-Focused Services Practice Shift

Emergency Shelter serves as temporary,
short-term crisis housing with crisis
services to alleviate people's immediate
housing crisis as a first step to being quickly
and permanently re-housed



How Can I Help You?



How Can I Help You Get Housed?

- Iain De Jong, "How To Be An Awesome Shelter"



Housing Focused Services Practice Shift



- Focus on permanent housing starts at the front door
- Requires a paradigm shift to believe that everyone is "housing ready," meaning they are ready to be housed immediately
- It's all about housing, not about healing or fixing



Housing Focused Services

Practice Shift

- Focus on a "housing plan" vs "family plan" or "case plan"
- Identify barriers to housing and identify resources to address barriers
- Focus every in-person meeting on a quick move to permanent housing
- Create a clear "housing message" throughout the shelter
- Review and discuss the housing plan weekly at minimum



Housing Focused Services Practice Shift

- Shelters are not primarily meant to be employment programs, substance use recovery programs, or mental health services – can these services happen later?
- Shelters are primarily there to resolve a housing crisis
- Mandatory program participation does not result in better housing outcomes



Are We a Housing-Focused Shelter? Questions to Ask

- What services are provided in the shelter, and what is the reason?
- Are all of the services focused on obtaining permanent housing?
- How often do staff talk to clients about housing?
- When does the conversation about moving to permanent housing begin?



Housing-Focused Services Operational Shift

Staff job descriptions:

- Understanding of housing first principles
- Knowledge of housing resources in the community
- Understanding of client centered/client driven planning




Housing-Focused Services Operational Shift

All written materials reflect housing-focused practice:

- Mission statement: is it about permanent housing?
- Re-writing policy and procedures
- Client handbook
- Voluntary service participation
- Clear messaging to community and clients




Housing-Focused Services Messaging







Housing-Focused Services Messaging





ACTIVITY:?

At your Table

Create a housing focused message, theme, or practice for your shelter(s)

How can you get your residents energized and focused on quickly moving to permanent housing?

Community Examples

Housing-Focused Services



The Salvation Army of Greater Charlotte Center of Hope

- Shelter staff used to hold a meeting every Thursday to discuss shelter rules and expectations. Clients and staff would leave this meeting "exhausted."
- The shelter director now meets with residents weekly to discuss:
 - The national goal of ending homelessness
 - What rapid re-housing is
 - How to start looking for housing right away
- This is an opportunity to inspire and empower clients to take ownership of their housing instead of telling them how to stay in shelter



Key Component

Rapid Exits to Housing

Rapid Exits to Housing Practice Shift

What services do we need to increase rapid exits to permanent housing?

- Rapid re-housing
- Connections to mainstream services
- Develop community partnerships



Rapid Exits to Housing Practice Shift

Re-frame your messaging:

- Shelter is not a destination, it is a step to get you housed
- –We are going to re-house you RAPIDLY
- -You can be housed



Rapid Exits to Housing Practice Shift

What services or requirements are slowing down rapid exits to housing that we should eliminate or that can take place after housing is obtained?

- Life skills, parenting classes, financial classes, job search classes
- If the clients wants these services, how can they happen later?



Rapid Exits to Housing Operational Shift

- Staffing:
 - Housing Navigation or Housing Search position

- Budget
 - Rapid Re-housing



Community Examples

Rapid Exits to Permanent Housing



The Salvation Army of Greater Charlotte Center of Hope

- Length of stay in shelter went from 6 months to 39 days
- What they did:
 - Removed barriers to entry
 - Implemented shelter diversion
 - Changed their communication with clients to focus on housing
 - Invested in rapid re-housing, reallocated \$315,000 from transitional housing to rapid rehousing



Activity: How Do We Increase Rapid Exits to Housing?







BRAINSTORM

 Develop a list of ways that you decrease lengths of stay (from shelter entry) to exits permanent housing?

Key Component

Measuring Outcomes To Improve Performance

Using Data to Improve Shelter






Using Data to Be Better

- DECREASE Length of stay
- INCREASE Exits to permanent housing
 - DECREASE Returns to shelter



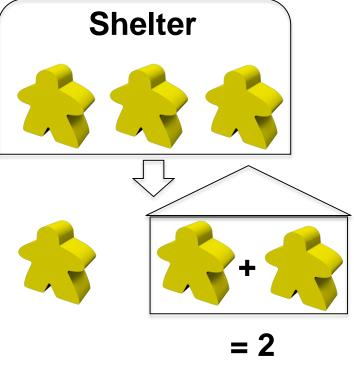
Average Length of Stay



97/3 = 32.3

- One has been there for 7 days, one has been there for 30 days, and one has been there for 60 days
- Add together the total number of days each households has been in shelter
- Then divide by the total number of households in shelter

Exits to Permanent Housing

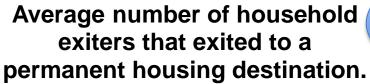


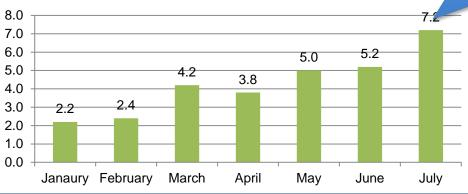
2/3 = 67%

 This month there are three households exiting shelter

- One exited back to homelessness, and two exited to permanent housing
- Add together the total number of households exiting to permanent housing
- Then divide by the total number of households exiting

Connecticut Example





That's a 227% increase in 6 months



Crossroads Rhode Island

- Focused on re-housing people who stayed in shelter the longest
- From 2013 2014:
 - 26% increase in housing placements
 - 20% decrease in length of stay in shelter

Rhode Island Point-in-Time Count






Crossroads Rhode Island

What made the biggest impact?

- Used to measure outputs:
 - Number of people served
 - Bed nights provided
- Now measure impact:
 - How many people exit to permanent housing?
 - How long do people stay in shelter
- Staff evaluations now align with accomplishing these outcomes







WHICH RULES ARE THE "RIGHT" RULES?



RULES

 Which rules are needed to operate your emergency shelter?

 How can a shelter promote safety without creating unnecessary barriers to services and housing?





Sometimes I feel like a child, with everyone watching my every move. It's not a good feeling and it makes me feel like I did something wrong by being homeless.

Consumer, Family Study



How Adults Respond

Does not work

- Coercion
- Pressure to change
- Moralizing
- Telling clients what they should do
- Disagreeing, judging, criticizing, or blaming
- Bargaining
- Penalizing, warning, threatening



How Adults Respond

Reasoning Works!

- Presentation of facts relative to needs
- Alignment to values
- Appreciation of personal goals
- Assessment and reassessment of needs



The Role of Rules



Promote safety

Don't try to change or control people or their behaviors



Reviewing the Rules

- How does this activity/service get people into or hinder people from getting housing?
- How does this keep people safe?
- Is this rule about controlling or changing behavior?
- Does this rule hinder people from getting housed quickly?



Re-tooling the Rules

Which rules cause people to be kicked out the most?

 Decide which behaviors are a safety issue and which behaviors are a behavior management issue that was handled by asking the client to leave

Restrict "barring" or service restriction rules to:

- Matters of violence (including sexual violence)
- Excessive damage to property
- Theft



Re-tooling Rules

- 1. Review incidents resulting in clients being barred
- Recognize similar issues that could be handled in other ways
- 3. **Meet** with staff and clients to discuss changing the rules and gather input
- 4. Review each rule for whether it helps people get out of shelter into housing - or whether it inhibits this from occurring quickly?
- **5.** Rules that remained should be directly related to safety
- **6. Post** new rules and let them take effect in 30 days
- Hold frequent meetings with staff and clients to assess how the new rules are working and revise as needed
- 8. Track if the number of people barred decreases



Re-tooling the Rules

The "Marvin" Rule





A Few of the New Rules

- Treat everyone with dignity and respect.
- Use the shelter space in a respectful manner.
- No weapons are allowed in the shelter, and nothing may be used as a weapon inside the shelter.
- Lying down is only permitted on your assigned bed when the dorms are open.



Next Steps for Re-tooling Your Shelter

MAKING IT HAPPEN



Next Steps to Re-Tooling Shelter

- Identify a vision and core value that will drive the re-tooling and adoption of the new model
- Develop an organizational structure for the new model that includes a program flow chart
- Develop a plan to shift the organizational culture to adopt the new core values and vision
 - Identify what in the current culture will need to shift to adopt the philosophy of the new model



Next Steps to Re-Tooling Shelter

- Identify staffing and training needs, including revised job descriptions
 - Develop a plan for ongoing staff communication and training
 - Be prepared for staff turnover
 - Allow opportunities for open dialogue
- Update policies and managerial practices to accommodate the transition
- Obtain Board support and endorsement
 - Identify who is on your board that supports this retooling and how you can use them to engage the rest of the board



Next Steps to Re-Tooling Shelter

- Create an outcomes measurement plan
 - Include outcomes and benchmarks to be achieved
- Develop a proposed budget
 - Identify the current funding sources that may need to be modified and points of contact for those sources
- Identify community partnerships and outside resources that will be needed to support households
- Develop a clear communication plan
 - Plan for internal communication to board and staff and external communication to the community and funders



Make It Happen!

People Receiving Services	People Providing Services
Safety = Minimizing loss of control over their lives	Safety = Minimizing loss of control over the environment
 Safety means: Maximizing choice Develop authentic relationships Exploring limits Defining self Defining experiences without judgement Receiving consistent information ahead of time Being free from force, coercion, threats, punishment, and harm Owning and expressing feelings without fear 	 Safety means: Maximizing routine and predictability Assigning staff based on availability Setting limits Defining client problems/diagnosing Judging experiences to determine competence and appropriateness of services Providing information as time allows Threatening force to de-escalate a situation Reducing expression of strong emotion



Make it Happen!

What is one thing that you will do in your shelter/community/program in the next week as a result of today's training?



Anything We Missed?





Contact Us!

Kay Moshier McDivitt kmoshiermcdivitt@naeh.org

Anna Blasco ablasco@naeh.org

