State of Georgia HOME-ARP Office Hours Data Informed Developments

Department of Community Affairs Housing Finance & Development Division Office of Community Housing Development



Agenda

Presentation:

- HOME-ARP Program Review
- Data Informed Developments
- Key take-aways

Q&A

If you or someone you know is homeless or at risk for homelessness:

Homeless Resources: <u>https://www.dca.ga.gov/safe-affordable-</u> housing/homeless-special-needs-housing Rental Assistance: https://georgiarentalassistance.ga.gov/

Department of Community Affairs Housing Finance & Development Division



Funded Programs

Affordable Rental Housing Construction (LIHTC)

\$ 64,424,131

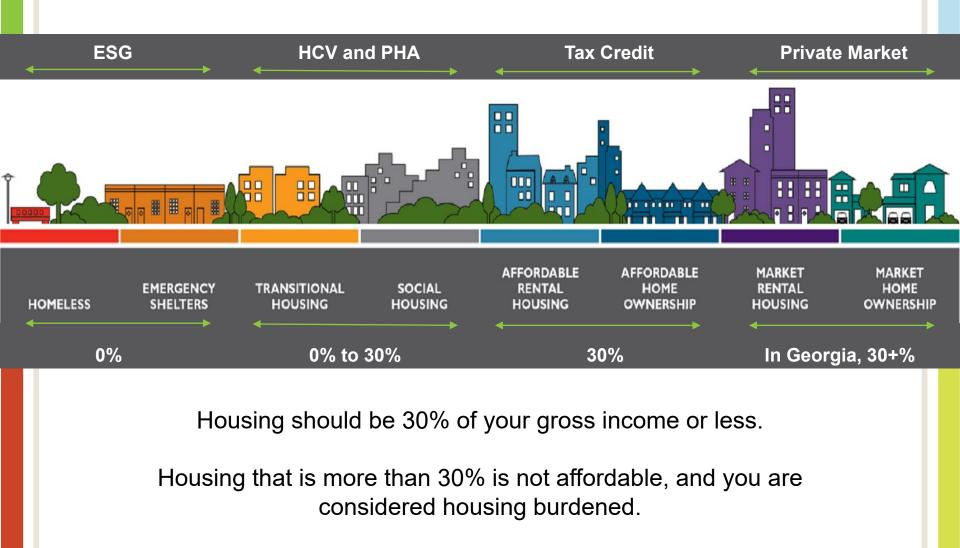
Non-Congregate Shelter Development

\$ 8,765,517

Department of Community Affairs Housing Finance & Development Division



Housing as a Continuum





Georgia FMI by County

https://www.huduser.gov/portal/datasets/il.html#2022

	Median Family Income	FY 2022 Income Limit Category	Persons in Family							
FY 2022 Income Limit Area			1	2	3	4	5	6	7	8
Troup County, GA	\$69,900	Very Low (50%) Income Limits (\$)	23,100	26,400	29,700	32,950	35,600	38,250	40,900	43,500
		Extremely Low Income Limits (\$)*	13,850	18,310	23,030	27,750	32,470	37,190	40,900*	43,500*
		Low (80%) Income Limits (\$)	36,900	42,200	47,450	52,700	56,950	61,150	65,350	69,600

Georgia Department of Community Affairs

Georgia FMI by County

https://www.huduser.gov/portal/datasets/il.html#2022

The FY 2022 Troup County, GA FMRs for All Bedroom Sizes

Year	Efficiency	<u>One-</u> <u>Bedroom</u>	Two- Bedroom	<u>Three-</u> <u>Bedroom</u>	<u>Four-</u> <u>Bedroom</u>
FY 2022 FMR	\$628	\$632	\$832	\$1,116	\$1,169
FY 2021 FMR	\$599	\$602	\$794	\$1,071	\$1,112

Final FY 2022 & Final FY 2021 FMRs By Unit Bedrooms

How Tax Credits work



\$100,000 House

-\$70,000 (Tax Credit)

\$30,000 Financed

-\$20,000 (HOME-ARP)

\$10,000 Financed

\$200 Monthly Mortgage

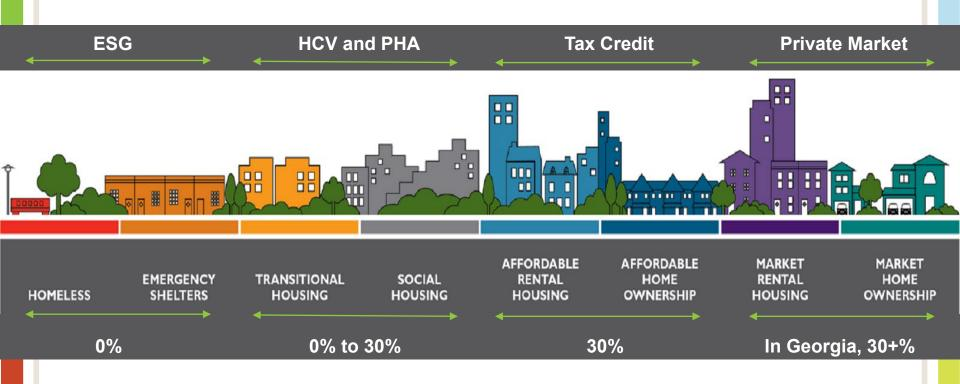
\$700 Monthly Mortgage

\$70 Monthly Mortgage

Troup County, GA 2022 Fair Market Rents

Bedroom Size	Fair Market Rents	Affordable at 50% AMI
1 Bedroom	\$632	(\$26,400/12) X .30 = \$660
2 Bedroom	\$832	(\$32,950/12) X .30 = \$824
3 Bedroom	\$1,116	(\$38,250/12) X .30 = \$956

Housing as a Continuum



Housing should be 30% of your gross income or less. Housing that is more than 30% is not affordable, and you are considered housing burdened.

A Community Driven Process

Data

Census

McKinney Vento

Criminal Justice

CHIP Applications

LIHTC Applications

CDBG Applications

GA Dream

• GICH

Sub-Population

- Addiction Recovery
- Aging
- Family
- Individual
- Intellectual & Developmental Disabilities
- Justice & Re-Entry
- Mental Health
- VAWA & Domestic Violence
- Veterans
- · Youth Aging Out of Foster Care

Community Partners

- Dept. of Behavioral Health & Developmental Disabilities
- Dept. of Community Supervision
- Community Service Boards
- The Salvation Army
- Non-Profit Service Providers
- Local Government
- Veteran Programs
- Domestic Violence Shelters
- Rehabs
- Local Law Enforcement
- Faith Based Programs

Leverage! Leverage! Leverage!

Department of Community Affairs Housing Finance & Development Division



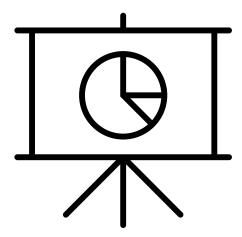
Match the Data

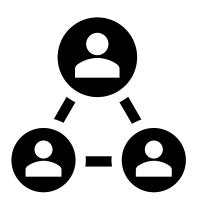
Quantitative Data

 Numbers, Charts, and Tables

Qualitative Data

 The stories from your clients and community to support the data





Different Kinds of Data



Data Informed

- Data is collected and organized
- Stakeholders know how to access the data.
- Data is used regularly.



Data Driven

- Data is actively used to make decisions.
- When properly used, it leads to sound and well-informed decisions.

	1

Data-Centric

- Data is reviewed and updated regularly.
- More data points are regularly added.
- Decisionmakers depend on the data to constantly review the effects of their datadriven decisions.

From: https://thedatascientist.com/data-driven-data-informed-data-centric/

Data Sources

Data Source	Data Location
Georgia Data (Carl Vinson Institute of Georgia)	https://georgiadata.org/data/data-tables
Area Median Incomes by Family and Fair Market Rents	https://www.huduser.gov/portal/datasets/ il.html#2022
McKinney Vento Homeless Student Numbers by County	https://eddataexpress.ed.gov/dashboard /homeless/2020-2021?s=783&sy=2781
US Census	https://data.census.gov/
Community Commons	https://www.communitycommons.org
HUD Open Data	https://hudgis-hud.opendata.arcgis.com

Other Data Sources

- Your organization's/agency's database
- Tax Records (qpublic.net/ga/[your county]
- Other partnering organizations/agency's databases
- GA State Departments
 - DCA ie. Point in Time Count, GICH, GIS Information
 - DPH Public Health Data
 - DBHDD Mental Health Data
- University websites and data

Then use your data inform your SWOT Analysis...



Next Up: Application Basics





State of Georgia HOME-ARP Website


Read the plan & other Documents On the DCA website: bit.ly/HOMEARP-GADCA



Sign up for our Listserv: https://bit.ly/HOME-ARPnewsletter







Thanks!



Kelly S. Evans, MPA HOME-ARP Manager

kelly.evans@dca.ga.gov Cell: 470.925.1660



Ilona Nagy, MSW Federal Compliance Specialist ilona.nagy@dca.ga.gov Cell: 470.597.5360



 Jodie Key
 jodie.key(

 Federal Compliance Specialist
 Cell: 470.7

jodie.key@dca.ga.gov Cell: 470.733.9032

dca.ga.gov